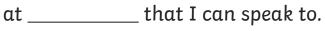
The Underwear Rule

Read through the text with your partner and see if you can work out the missing words. Write them in the gaps and read it again to check it makes sense.

- 1. My body belongs to ______.
- 2. The parts of my body covered by underwear are _____.
- 3. If we do not want to be touched, we say _____.
- 4. We do not have to keep that upset us.



- 5. We can tell a trusted if we are worried.
- 6. I know that there are trusted adults



\frown				
	school	me	secrets	
	private	no	adult	

This resource is fully in line with the Learning Outcomes and Core Themes outlined in the PSHE Association Programme of Stu



PSHE and Citizenship | KS1 | Health and Wellbeing | Safety First | Safe Secrets and Surprises | Lesson 5



The Underwear Rule

Read through the text with your partner and see if you can work out the missing words. Write them in the gaps and read it again to check it makes sense.

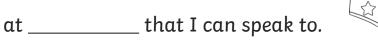
- 1. My body belongs to ______.
- 2. The parts of my body covered by underwear are_____.
- 3. If we do not want to be touched, we say_____.

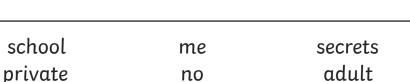


- 4. We do not have to keep that upset us.
- 5. We can tell a trusted if we are worried.



6. I know that there are trusted adults





This resource is fully in line with the Learning Outcomes and Core Themes outlined in the PSHE Association Programme

no



PSHE and Citizenship | KS1 | Health and Wellbeing | Safety First | Safe Secrets and Surprises | Lesson 5



The Underwear Rule

Read through the text with your partner and see if you can work out the missing words. Write them in the gaps and read it again to check it makes sense.

- 1. My body belongs to _____.
- 2. The parts of my body covered by underwear are _____.
- 3. If we do not want to be touched, we say _____.
- 4. We do not have to keep ______ that upset us.
- 5. We can tell a trusted ______ if we are worried.
- 6. I know that there are trusted adults at ______ that I can speak to.







This resource is fully in line with the Learning Outcomes and Core Themes outlined in the PSHE Association Programme of Study



PSHE and Citizenship | KS1 | Health and Wellbeing | Safety First | Safe Secrets and Surprises | Lesson 5



The Underwear Rule

Read through the text with your partner and see if you can work out the missing words. Write them in the gaps and read it again to check it makes sense.

- 1. My body belongs to _____.
- 2. The parts of my body covered by underwear are _____.
- 3. If we do not want to be touched, we say _____.
- 4. We do not have to keep ______ that upset us.
- 5. We can tell a trusted ______ if we are worried.
- 6. I know that there are trusted adults at _____ that I can speak to.







This resource is fully in line with the Learning Outcomes and Core Themes outlined in the PSHE Association Programme of Study



PSHE and Citizenship | KS1 | Health and Wellbeing |

Safety First | Safe Secrets and Surprises | Lesson 5

visit twinkl.com

n Uwinkl Quality Standard Approved

The Underwear Rule **Answers**

Read through the text with your partner and see if you can work out the missing words. Write them in the gaps and read it again to check it makes sense.

- 1. My body belongs to **me**.
- 2. The parts of my body covered by underwear are **private**.
- 3. If we do not want to be touched, we say **no**.
- 4. We do not have to keep **secrets** that upset us.
- 5. We can tell a trusted **adult** if we are worried.
- 6. I know that there are trusted adults at **school** that I can speak to.



school	me	secrets
private	no	adult

This resource is fully in line with the Learning Outcomes and Core Themes outlined in the PSHE Association Programme of Study



PSHE and Citizenship | KS1 | Health and Wellbeing | Safety First | Safe Secrets and Surprises | Lesson 5



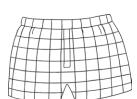
The Underwear Rule **Answers**

Read through the text with your partner and see if you can work out the missing words. Write them in the gaps and read it again to check it makes sense.

- 1. My body belongs to **me**.
- 2. The parts of my body covered by underwear are **private**.
- 3. If we do not want to be touched, we say **no**.



4. We do not have to keep **secrets** that upset us.



- 5. We can tell a trusted **adult** if we are worried.
- 6. I know that there are trusted adults at **school** that I can speak to.



school	me	secrets	
private	no	adult	

This resource is fully in line with the Learning Outcomes and Core Themes outlined in the PSHE Association **Programme of Study**.



PSHE and Citizenship | KS1 | Health and Wellbeing | Safety First | Safe Secrets and Surprises | Lesson 5



The Underwear Rule **Answers**

Read through the text with your partner and see if you can work out the missing words. Write them in the gaps and read it again to check it makes sense.

- 1. My body belongs to **me**.
- 2. The parts of my body covered by underwear are **private**.
- 3. If we do not want to be touched, we say **no**.
- 4. We do not have to keep **secrets** that upset us.
- 5. We can tell a trusted **adult** if we are worried.
- 6. I know that there are trusted adults at **school** that I can speak to.







This resource is fully in line with the Learning Outcomes and Core Themes outlined in the PSHE Association Programme of Study



PSHE and Citizenship | KS1 | Health and Wellbeing | Safety First | Safe Secrets and Surprises | Lesson 5



The Underwear Rule **Answers**

Read through the text with your partner and see if you can work out the missing words. Write them in the gaps and read it again to check it makes sense.

- 1. My body belongs to **me**.
- 2. The parts of my body covered by underwear are **private**.
- 3. If we do not want to be touched, we say **no**.
- 4. We do not have to keep **secrets** that upset us.
- 5. We can tell a trusted **adult** if we are worried.
- 6. I know that there are trusted adults at **school** that I can speak to.







This resource is fully in line with the Learning Outcomes and Core Themes outlined in the PSHE Association Programme of Study.



PSHE and Citizenship | KS1 | Health and Wellbeing | Safety First | Safe Secrets and Surprises | Lesson 5



visit twinki.